









INDIA'S MOST EXCLUSIVE HOSPITALITY SUMMIT

DEC

2023

**↓** 2-4%

√ 2-4 pp

**↓** 7-9%

AT THE LEISURE CAPITAL









₹5,478-₹5,780

JAN 2023 Change over (Post COVID-19) **10-12**% ↑ 1-3 pp **14-16**%

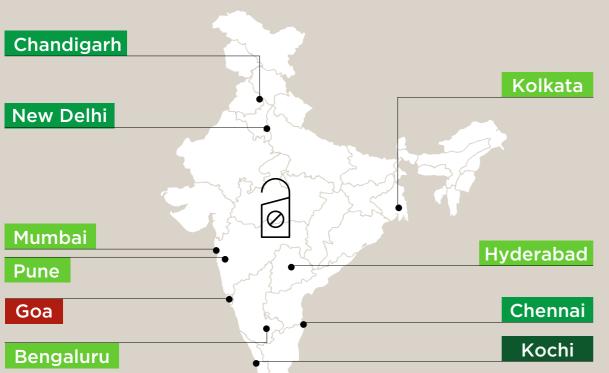
**1** 21-23%



## Occupancy Change<sup>1</sup>

**RevPAR** 

**Key Indian Markets (Change over January 2023)** 



ADR Change<sup>2</sup>

Chandigarh

New Delhi

Mumbai

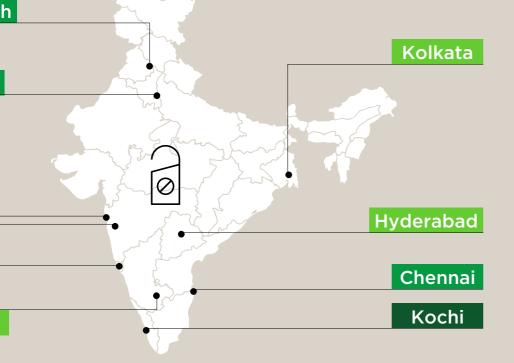
Pune

Goa

Bengaluru

Key Indian Markets (Change over January 2023)





By Keys

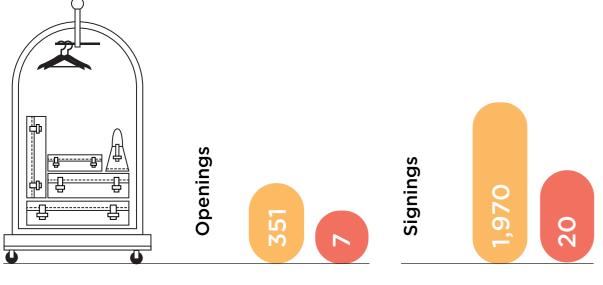
By Properties

Hyderabad

Chennai

Kochi

#### **Branded Hotels** (Openings & Signings YTD Jan 2024)



Source: HVS Research; Data collated by HVS from 10 hotel operators and media reports as of 26th February 2024

## **Key Highlights**

(January 2024)

- India's domestic air passenger traffic in January 2024 increased by nearly 5% over the same period last year.
- In January 2024, the hotel sector in India saw lower occupancy compared to pre-pandemic levels, but continued growth in average rates.
- Mumbai was the only market that breached the 80% occupancy level mark, while Kolkata and Ahmedabad crossed the 75% mark.
- Hyderabad & Kochi saw a year-on-year increase of over 30% in average rates.

Source: HVS Research

# **HVS Monday Musings**

Tourism in India

Market Grandeur

in Review



HOPE 2024 - a resounding success 21

**HVS in the News** 

Feb

2024

18

Feb

READ MORE >



07

Jan

2024

Indian Hospitality Sector - 2023

Roaring Success and Silent Struggles:



present HVS ANAROCK HOPE 2024: Day One Highlights 2024

with more than 500 delegates from

the hospitality and travel industry



**READ MORE >** 

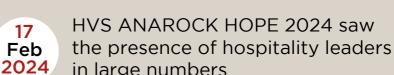
03

Dec

India's Growing Wedding

The Dynamics of Wildlife







19



in large numbers Ayodhya's hotel infrastructure a



Nov 2023 **Embracing Contactless Check-in with** DigiStay in the Indian Hotel Sector

READ MORE >

24 Jan work in progress as the city awaits 2024 more premium properties

READ MORE >

## **HVS Research**

**Recent publications HVS ANAROCK India** 



Mar

2023

Hospitality Industry Overview 2022

Sustainability in the

Hospitality Industry



**DOWNLOAD NOW**  $\checkmark$ 



## **Share Price Movement**

Company	Market Cap (₹Cr)	Previous Close (₹)	52-week High (₹)	52-week Low(₹)
IHCL	70,367.37	492.6	501.9	298.2
EIH	20,465.04	327.8	329.5	150.4
Chalet Hotels	15,616.16	777.4	794.2	345.9
Lemon Tree Hotels	10,964.69	139.8	144.7	72.8
Mahindra Holidays & Resorts	8,149.19	404.7	469.8	248.2
SAMHI Hotels	4,338.90	194.3	199.9	127.4
Royal Orchid Hotels	975.65	355.2	384.7	219.0
Source: BSE website; Share movements data as on 1st February 2024				Source: BS

What We Offer

**CONSULTING &** VALUATION

**TRANSACTION ADVISORY** 

**ASSET** MANAGEMENT **EXECUTIVE** SEARCH

To know more. connect with us



Mandeep S. Lamba President & CEO (South Asia) mlamba@hvs.com +91 98113 06161



Ajay Mehtani President - Asset Management (South Asia) amehtani@hvs.com +91 98110 54921



**Akash Datta** President - Consulting & Valuation (South Asia) adatta@hvs.com +91 98995 17404



t: +91 124 488 55 80

©2024 HVS ANAROCK Hotel Advisory Services Pvt. Ltd. All rights reserved.